



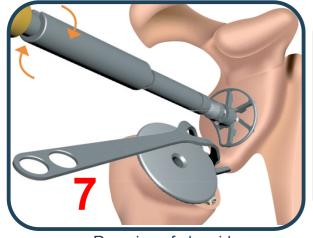




Broaching of diaphysis

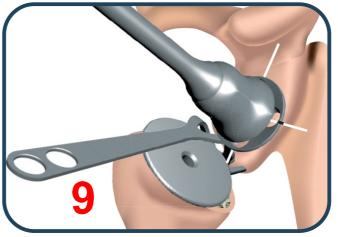
Leave the broach in situ

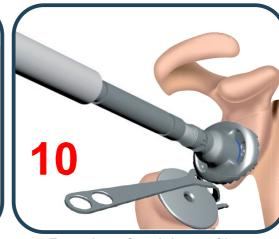
Pinning of glenoid











Reaming of glenoid

Preparation of anchoring blade: 3 steps

Introduction of final glenoid base

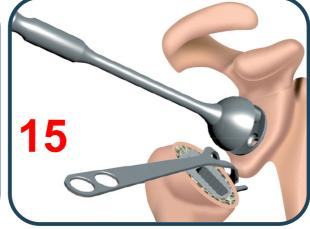
Reaming of periphery of base











Screw fixation: 2 to 3 screws

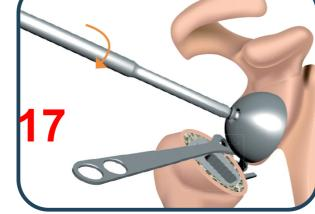
Removal of broach

Introduction of final implant

Final implant in situ

Introduction of glenoid sphere











Impaction of glenoid sphere

Security screw for glenoid sphere

Adjustable trial cup

